### []Belmont

# Examination Table Flalith Series

### Flat Posítíon

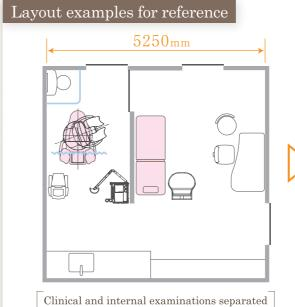
## Líthotomy Posítíon

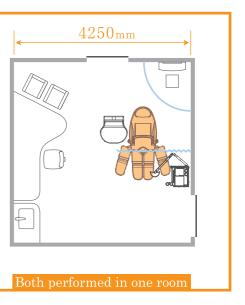
In your Obstetrics & Gynecological care, if the clinical examination and abdominal ultrasound are performed in the consultation room, and internal examination and transvaginal ultrasound are performed in the internal examination room,we recommend the type of outpatient care that is completed in one room, enabling both clinical and internal examinations to be performed on one examination table.



# Flalith

"Flalith" is a word coined by TAKARA BELMONT combining "flat position" and "lithotomy position." We aimed at ease of use in these two positions.





# Flalith DG-FL750

Being able to perform both clinical and internal examinations on one table, you can use the space and time effectively. The soft form of the table also supports your practice by helping relax your patients.

Seating position Low initial height makes it easy to get on and off for patients.

# Líthotomy Posítíon

Switched with one touch to the posture in clinical examination/ transvaginal ultrasound inspection.

### Flat Position

Switched with one touch to the posture in clinical examination/ abdominal ultrasound inspection.



Simple side design makes it easy to get closer to your patient

#### Function

#### Wireless foot control ( WIRELESS


With the wireless foot control using infrared rays, the area around the base of the examination table is stress-free.



position Internal examination position □Standby position □Selective leg opening

End part of the leg supports bends to make

enabling natural opening of legs.



Easy to use transvaginal probe



#### Selective leg opening

For patients whose leg/hip joint has limitation to move outward, each leg support can open individually and gradually from the totally closed state.



#### Higher pelvis position

The seat part can be tilted independently. This can help make the treatment field more secure for doctor.



#### Main unit switch

DAbdominal ultrasound



#### **Plastic tray**

Corrosion-resistant and water-repellent. Detachable allowing for maintenance.





it easy to raise knees when opening legs,



Length:65cm

Material : Polypropylene

S i z e : Free (abdominal circumference ~120cm)

#### Wireless foot control (WIRELESS

With the wireless foot control using infrared rays, the area around the base of the examination table is stress-free.

#### Higher pelvis position

The seat part can be tilted independently. This can help make the treatment field more secure for doctor.

#### Selective leg opening

For patients whose leg/hip joint has limitation to move outward, each leg support can open individually and gradually from the totally closed state.

Use of a special skirt for examination reduces the burden on patients from pulling up and down their clothes. The wraparound skirt is easy for pregnant patients to wear.





TAKARA BELMONT CORPORATION 2-1-1,Higashishinsaibashi,Chuo-ku,Osaka,542-0083,Japan TEL +81-6-6213-5945 FAX +81-6-6212-3680

Book no. M-017 Printed in Japan 2020. 4